

Biodiesel Solutions

Innovative Products for Simple, Reliable Biodiesel Analysis

- MXT-Biodiesel TG, Rtx-Biodiesel TG, and FAMEWAX columns engineered specifically for high-performance biodiesel analysis.
- GC accessories to simplify your lab work and increase productivity.
- Analytical reference materials—high-quality standards for reliable results.

Integrated retention gaps—

The Ultimate Biodiesel Solution!

> See page 6 for details



Pure Chromatography

www.restek.com

Introduction to Biodiesel

Biodiesel is one of the alternative fuels commonly available today. It may be used in engines, either pure or blended with diesel fuel, to reduce exhaust pollutants. It can be produced easily from sunflowers, soy, rapeseed, tallow, lard, yellow grease, marine sources, and other sources. Chemically, it is the product obtained when a vegetable or animal fat is reacted with an alcohol in the presence of an acidic or basic catalyst to produce fatty acid methyl esters (FAMEs).

Methods used to test the quality of biodiesel fuels can be categorized into four types based on the target compounds: ASTM D6584 and EN 14105 test for total glycerin; EN 14103 tests for FAMEs; EN15779 tests for presence of methyl esters of polyunsaturated fatty acids (PUFAs); and EN 14110 tests for residual methanol. As shown in this brochure, Restek's Rtx-Biodiesel TG, MXT-Biodiesel TG, FAMEWAX, and Rtx-1 columns offer outstanding performance for these methods. Specifically, for the analysis of total glycerin, our fused silica Rtx-Biodiesel TG and metal MXT-Biodiesel TG columns provide the high temperature tolerance required for successful analysis.

Rtx-Biodiesel TG Columns (fused silica)

- Linearity for all reference compounds exceeds method requirements.
- Columns with retention gaps feature SilTite µ-Union connectors for a permanent, leak-tight connection.
- Low column bleed at high temperatures.
- For glycerin and glycerides analysis, according to ASTM D6584 and EN 14105 methods.
- Stable to 380 °C.

ID	df	Length	Temp. Limits	Modification	Note	qty.	cat.#
	0.10 µm	10 m	to 330/380 °C			ea.	10292
0.22	0.10 µm	10 m	to 330/380 °C	with 2 m x 0.53 mm ID Retention Gap*	* Connected with SilTite µ-Union connector.	ea.	10291
0.32 mm	0.10 µm	15 m	to 330/380 °C			ea.	10294
-	0.10 µm	15 m	to 330/380 °C	with 2 m x 0.53 mm ID Retention Gap*	* Connected with SilTite µ-Union connector.	ea.	10293

Biodiesel Calibration Standards

			Max Shelf Life	Min Shelf Life	Shipping	Storage	
CAS #	Conc. in Solvent	CRM?	on Ship Date	on Ship Date	Conditions	Temperature	cat.#
42890-76-6	1000 µg/mL in pyridine, 1 mL/ampul	No	24 months	6 months	Ambient	10 °C or colder	33024 (ea.)
42890-76-6	1000 µg/mL in pyridine, 5 mL/ampul	No	24 months	6 months	Ambient	10 °C or colder	33032 (ea.)
2465-32-9	5000 μg/mL in pyridine, 1 mL/ampul	No	24 months	6 months	Ambient	10 °C or colder	33022 (ea.)
56-81-5	500 µg/mL in pyridine, 1 mL/ampul	Yes	24 months	6 months	Ambient	10 °C or colder	33020 (ea.)
111-03-5	5000 μg/mL in pyridine, 1 mL/ampul	No	24 months	6 months	Ambient	10 °C or colder	33021 (ea.)
524-44-9	5000 μg/mL in pyridine, 1 mL/ampul	Yes	24 months	6 months	Ambient	10 °C or colder	33026 (ea.)
621-71-6	8000 µg/mL in pyridine, 1 mL/ampul	Yes	24 months	6 months	Ambient	10 °C or colder	33025 (ea.)
621-71-6	8000 μg/mL in pyridine, 5 mL/ampul	Yes	24 months	6 months	Ambient	10 °C or colder	33033 (ea.)
122-32-7	5000 μg/mL in pyridine, 1 mL/ampul	Yes	24 months	6 months	Ambient	10 °C or colder	33023 (ea.)
	42890-76-6 2465-32-9 56-81-5 111-03-5 524-44-9 621-71-6 621-71-6	42890-76-6 1000 μg/mL in pyridine, 1 mL/ampul 42890-76-6 1000 μg/mL in pyridine, 5 mL/ampul 2465-32-9 5000 μg/mL in pyridine, 1 mL/ampul 56-81-5 5000 μg/mL in pyridine, 1 mL/ampul 111-03-5 5000 μg/mL in pyridine, 1 mL/ampul 524-44-9 5000 μg/mL in pyridine, 1 mL/ampul 621-71-6 8000 μg/mL in pyridine, 1 mL/ampul 621-71-6 8000 μg/mL in pyridine, 5 mL/ampul	42890-76-6 1000 µg/mL in pyridine, 1 mL/ampul No 42890-76-6 1000 µg/mL in pyridine, 5 mL/ampul No 2465-32-9 5000 µg/mL in pyridine, 1 mL/ampul No 56-81-5 5000 µg/mL in pyridine, 1 mL/ampul No 5111-03-5 5000 µg/mL in pyridine, 1 mL/ampul Yes 524-44-9 5000 µg/mL in pyridine, 1 mL/ampul Yes 621-71-6 8000 µg/mL in pyridine, 1 mL/ampul Yes 621-71-6 8000 µg/mL in pyridine, 1 mL/ampul Yes	CAS # Conc. in Solvent CRM? on Ship Date 42890-76-6 1000 µg/mL in pyridine, 1 mL/ampul No 24 months 42890-76-6 1000 µg/mL in pyridine, 5 mL/ampul No 24 months 2465-32-9 5000 µg/mL in pyridine, 1 mL/ampul No 24 months 56-81-5 5000 µg/mL in pyridine, 1 mL/ampul Yes 24 months 111-03-5 5000 µg/mL in pyridine, 1 mL/ampul No 24 months 524-44-9 5000 µg/mL in pyridine, 1 mL/ampul Yes 24 months 621-71-6 8000 µg/mL in pyridine, 1 mL/ampul Yes 24 months 621-71-6 8000 µg/mL in pyridine, 5 mL/ampul Yes 24 months	CAS # Conc. in Solvent CRM? on Ship Date 42890-76-6 1000 µg/mL in pyridine, 1 mL/ampul No 24 months 6 months 42890-76-6 1000 µg/mL in pyridine, 5 mL/ampul No 24 months 6 months 42890-76-6 1000 µg/mL in pyridine, 1 mL/ampul No 24 months 6 months 2465-32-9 5000 µg/mL in pyridine, 1 mL/ampul No 24 months 6 months 56-81-5 5000 µg/mL in pyridine, 1 mL/ampul Yes 24 months 6 months 111-03-5 5000 µg/mL in pyridine, 1 mL/ampul No 24 months 6 months 524-44-9 5000 µg/mL in pyridine, 1 mL/ampul Yes 24 months 6 months 621-71-6 8000 µg/mL in pyridine, 1 mL/ampul Yes 24 months 6 months 621-71-6 8000 µg/mL in pyridine, 5 mL/ampul Yes 24 months 6 months	CAS #Conc. in SolventCRM?on Ship Dateon Ship DateConditions42890-76-61000 µg/mL in pyridine, 1 mL/ampulNo24 months6 monthsAmbient42890-76-61000 µg/mL in pyridine, 5 mL/ampulNo24 months6 monthsAmbient2465-32-95000 µg/mL in pyridine, 1 mL/ampulNo24 months6 monthsAmbient56-81-5500 µg/mL in pyridine, 1 mL/ampulYes24 months6 monthsAmbient111-03-55000 µg/mL in pyridine, 1 mL/ampulNo24 months6 monthsAmbient524-44-95000 µg/mL in pyridine, 1 mL/ampulYes24 months6 monthsAmbient621-71-68000 µg/mL in pyridine, 1 mL/ampulYes24 months6 monthsAmbient621-71-68000 µg/mL in pyridine, 5 mL/ampulYes24 months6 monthsAmbient621-71-68000 µg/mL in pyridine, 5 mL/ampulYes24 months6 monthsAmbient	CAS #Conc. in SolventCRM?on Ship Dateon Ship DateConditionsTemperature42890-76-61000 µg/mL in pyridine, 1 mL/ampulNo24 months6 monthsAmbient10 °C or colder42890-76-61000 µg/mL in pyridine, 5 mL/ampulNo24 months6 monthsAmbient10 °C or colder2465-32-95000 µg/mL in pyridine, 1 mL/ampulNo24 months6 monthsAmbient10 °C or colder56-81-5500 µg/mL in pyridine, 1 mL/ampulYes24 months6 monthsAmbient10 °C or colder111-03-55000 µg/mL in pyridine, 1 mL/ampulNo24 months6 monthsAmbient10 °C or colder524-44-95000 µg/mL in pyridine, 1 mL/ampulYes24 months6 monthsAmbient10 °C or colder621-71-68000 µg/mL in pyridine, 1 mL/ampulYes24 months6 monthsAmbient10 °C or colder621-71-68000 µg/mL in pyridine, 5 mL/ampulYes24 months6 monthsAmbient10 °C or colder621-71-68000 µg/mL in pyridine, 5 mL/ampulYes24 months6 monthsAmbient10 °C or colder621-71-68000 µg/mL in pyridine, 5 mL/ampulYes24 months6 monthsAmbient10 °C or colder621-71-68000 µg/mL in pyridine, 5 mL/ampulYes24 months6 monthsAmbient10 °C or colder

Diesel:Biodiesel (80:20) Blend Standard

The biodiesel component is methyl soyate.

Diesel:biodiesel (80:20) (67784-80-9)

Description	CAC #	Come in Column	CD142	Max Shelf Life	Min Shelf Life	Shipping	Storage	
Description	CAS #	Conc. in Solvent	CRM?	on Ship Date	on Ship Date	Conditions	Temperature	cat.#
Diesel:biodiesel (80:20)	67784-80-9	5000 µg/mL in methylene chloride, 1 mL/ampul	Yes	48 months	6 months	Ambient	25 °C nominal	31880 (ea.)

Silylation Derivatization Reagents

Description	CAS #	CRM?	Shipping Conditions	Storage Temperature	cat.#
MCTEA (N. mathul N. tvimathulailutvifluavaaaatamida)	24589-78-4	No	Ambient	10 °C or colder	35600 (10-pk. [10x1 g])
MSTFA (N-methyl-N-trimethylsilytrifluoroacetamide)	24589-78-4	No	Ambient	Ambient	35601 (25 g vial)
MSTFA w/1% TMCS (N-methyl-N-trimethylsilytrifluoroacetamide	24589-78-4	No	Ambient	Ambient	35602 (10-pk. [10x1 g])
w/1% trimethylchlorosilane)	24589-78-4	No	Ambient	Ambient	35603 (25 g vial)
	25561-30-2	No	Ambient	Ambient	35604 (10-pk. [10x1 g])
BSTFA (N,O-bis[trimethylsilyl]trifluoroacetamide)	25561-30-2	No	Ambient	Ambient	35605 (25 g vial)
BSTFA w/1% TMCS (N,O-bis[trimethylsilyltrifluoroacetamide] w/1%	25561-30-2	No	Ambient	Ambient	35606 (10-pk. [10x1 g])
trimethylchlorosilane)	25561-30-2	No	Ambient	Ambient	35607 (25 g vial)
MTBSTFA w/1% TBDMCS (N-methyl-N[<i>tert</i> -butyldimethylsilyl trifluoroacetamide]	77377-52-7	No	Ambient	Ambient	35608 (10-pk. [10x1 g])
w/1% tert-butyldimethylchlorosilane)	77377-52-7	No	Ambient	Ambient	35610 (25 g vial)
TMCS (trimethylchlorosilane)	75-77-4	No	Ambient	Ambient	35611 (10-pk. [10x1 g])



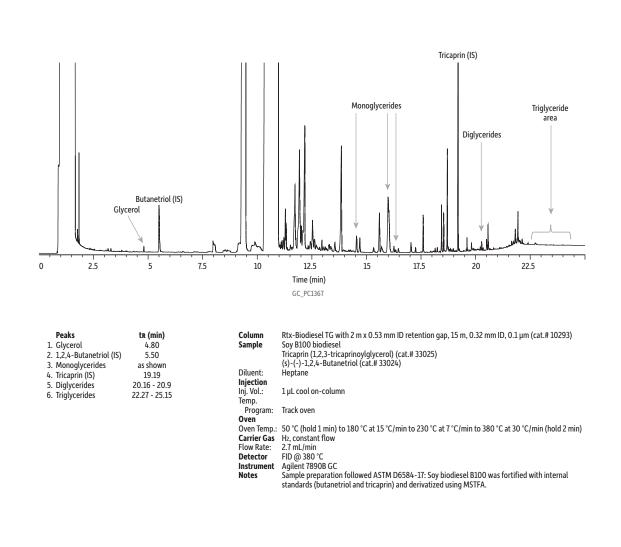
Analyzing Total Glycerin in Biodiesel

Rtx-Biodiesel TG Fused Silica Columns

Glycerin in biodiesel falls out of solution, causing gumming in fuel systems and malfunctioning of engine parts, which eventually leads to inferior engine performance. Total glycerin presents itself in two forms: free glycerin and bound glycerin in the form of glycerides. Derivatization is required for analysis, and both ASTM D6584 and EN 14105 use N-methyl-N-trimethylsilyltrifluoroacetamide derivatization reagent.

A 10 m or 15 m x 0.32 mm ID Rtx-Biodiesel TG column with a 2 m x 0.53 mm ID retention gap performs well for the analysis of glycerin and glycerides. The retention gap is factorycoupled using a SilTite μ-Union connector. The data in Figure 1 show the elution of glycerin, monoglycerides, diglycerides, and triglycerides in B100 biodiesel following ASTM Method D6584, utilizing cool on-column injection. The Rtx-Biodiesel TG column provides good resolution and signalto-noise ratios for mono-, di-, and triglycerides.

Figure 1: The Rtx-Biodiesel TG column meets resolution criteria and shows excellent response for determining glycerin in biodiesel.






Comparing Fused Silica to Metal

High-temperature applications shorten the lifetime of fused silica columns due to deterioration of the polyimide resin used to make the columns. When fused silica columns are exposed to oven temperatures over 400 °C, the polyimide coating becomes brittle and the deactivation of the column is compromised. Figure 2 shows the effect of cycling a commercially available fused silica column to 430 °C for 5 minutes, 100 times. Although the column was labeled as stable up to 430 °C, the polyimide coating shows damage. The inertness of the column also deteriorates as shown by the loss of peak symmetry for the internal standard butanetriol over multiple injections (Figure 3).

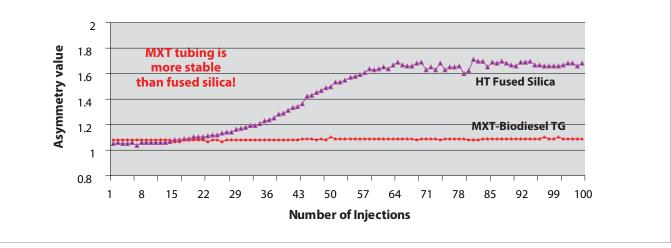
Metal MXT-Biodiesel TG columns are a better alternative to fused silica columns. As shown in Figure 3, they clearly outperform high-temperature fused silica columns under the cycling conditions required for biodiesel analysis. Metal MXT-Biodiesel TG columns offer greater stability and longer column lifetimes compared to fused silica columns.

Figure 2: Fused silica columns, labeled as stable up to 430 °C, show significant pitting and breakdown.



100 temperature cycles to 430 °C totaling 500 minutes at maximum temperature.

Figure 3: Stable peak shape for internal standard butanetriol on MXT-Biodiesel TG columns gives more accurate quantification.





Metal Column Solutions: Two Options for Increased Stability and Performance

- 0.32 mm MXT-Biodiesel TG column with a 0.53 mm retention gap, factory-coupled with an MXT low-dead-volume connector.
- 0.53 mm MXT-Biodiesel TG column with a built-in 0.53mm Integra-Gap integrated retention gap.

The primary advantage of using metal MXT columns is that they are more stable at high temperatures than fused silica columns. This means they will exhibit lower bleed, improving analytical performance, and have longer lifetimes, making them a cost-effective option. They also can be brought to high temperatures (430 °C) allowing nonvolatile material to be thermally driven off of the column, removing carryover contamination and improving cycle times.

Metal MXT-Biodiesel TG columns are offered in the same column dimensions as their fused silica counterparts. Two different column configurations are available for cool on-column injection: (1) a 10 m (or 15 m) x 0.32 mm ID MXT-Biodiesel TG column factory-coupled to a 2 m x 0.53 mm retention gap using an MXT connector; and (2) a 14 m x 0.53 mm ID MXT-Biodiesel TG column with a built-in 2 m x 0.53 mm ID Integra-Gap integrated retention gap.

Target analytes resolve well, and the solvent and triglyceride peaks show excellent symmetry on both columns (Figures 4 and 5), but the 0.53 mm MXT -Biodiesel TG column with the Integra-Gap integrated retention gap eliminates the need for a connector, making connector-related leaks a thing of the past. Peak shape for butanetriol is very good, demonstrating inertness, and the resolution and responses for the mono-, di-, and triglycerides are excellent. The leak-proof 0.53 mm MXT-Biodiesel TG column with the Integra-Gap integrated retention gap is the ultimate biodiesel solution (Figure 6).

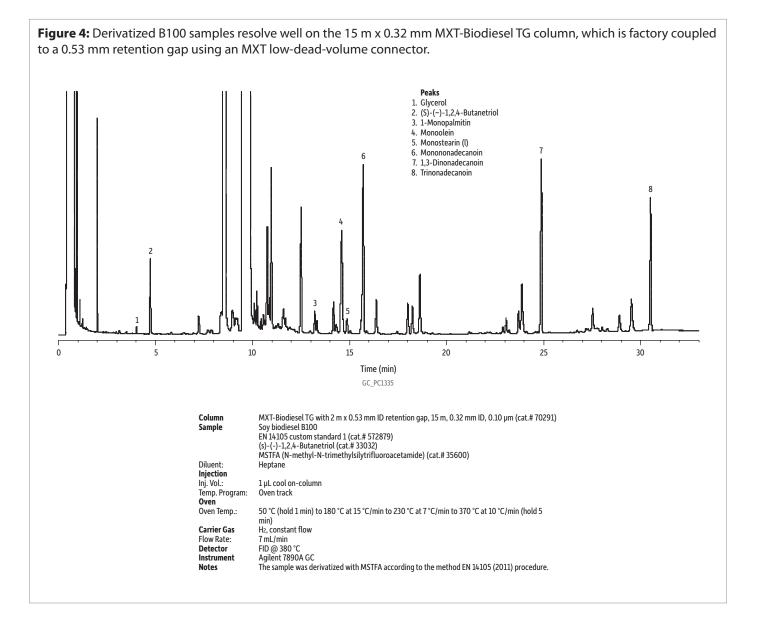
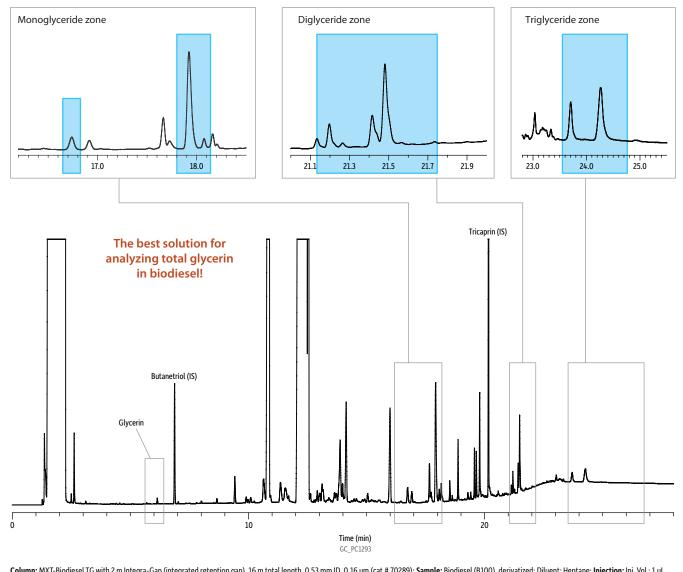




Figure 5: Excellent chromatographic quality and resolution on the 0.53 mm MXT-Biodiesel TG column with the Integra-Gap integrated retention gap.



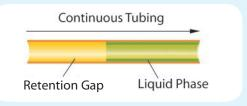
Column: MXT-Biodiesel TG with 2 m Integra-Gap (integrated retention gap), 16 m total length, 0.53 mm ID, 0.16 µm (cat.# 70289); Sample: Biodiesel (B100), derivatized; Diluent: Heptane; Injection: Inj. Vol.: 1 µL cold on-column; Temp. Program: Oven track; Oven: Oven Temp.: 50 °C (hold 1 min) to 180 °C at 15 °C/min to 230 °C at 7 °C/min to 380 °C at 30 °C/min (hold 5 min); Carrier Gas: He, constant flow; Flow Rate: 3 mL/ min; Detector: FID @ 380 °C; Instrument: Agilent 7890A GC

MXT-Biodiesel TG Columns (Siltek-treated stainless steel)

- Fast analysis times and sharp mono-, di-, and triglyceride peaks.
- Stable at 430 °C for reliable, consistent performance.

ID	df	Length	Temp. Limits	Modification	Column Config	cat.#
0.52	0.16 µm	14 m	-60 to 380/430 °C	with 2 m Integra-Gap (Total column length = 16 meters.)	7" 11-pin cage	70289 (ea.)
0.53 mm	0.16 µm	14 m	-60 to 380/430 °C	with 2 m Integra-Gap (Total column length = 16 meters.)	3.5" Coil	70289-273 (ea.)
	0.10 µm	10 m	-60 to 380/430 °C		7" 11-pin cage	70292 (ea.)
	0.10 µm	10 m	-60 to 380/430 °C	with 2 m x 0.53 mm ID Retention Gap (Connected with low dead volume MXT connector.)	7" 11-pin cage	70290 (ea.)
0.32 mm	0.10 µm	15 m	-60 to 380/430 °C		7" 11-pin cage	70293 (ea.)
	0.10 µm	15 m	-60 to 380/430 °C	with 2 m x 0.53 mm ID Retention Gap (Connected with low-dead- volume MXT connector.)	7" 11-pin cage	70291 (ea.)
0.53 mm		2 m	-60 to 380/430 °C	Retention Gap	7" 11-pin cage	70294 (ea.)

Figure 6: The Ultimate Biodiesel Solution: MXT-Biodiesel TG column with Integra-Gap integrated retention gap.



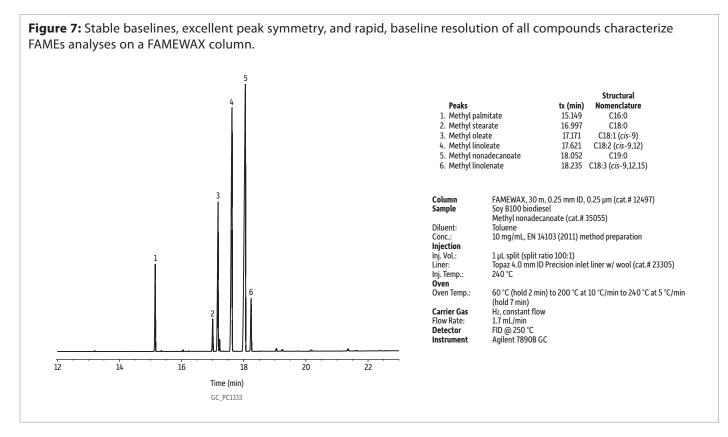
The 0.53 mm MXT-Biodiesel TG columns are an innovative alternative to using a 0.32 mm column coupled to a 0.53 mm retention gap. Restek applied the Integra-Gap integrated retention gap technology to the 0.53 mm MXT-Biodiesel TG columns, eliminating the column coupling. These 100% leak-proof columns feature a built-in retention gap, reducing the risk of peak broadening and tailing, and guaranteeing the user many analyses without downtime.



Analyzing FAMEs in Biodiesel

FAMEs are the desired end product of biodiesel production, and they are analyzed to determine the quality and cetane number of the final product. A FAMEWAX fused silica GC column affords excellent peak symmetry, resolution, and reproducibility for determining the FAMEs and linolenic acid methyl ester content in B100 biodiesel fuel, following European standard method EN 14103.

As shown in Figure 7, C16:0-C18:3 FAMEs can be determined using a 30 m x 0.25 mm ID x 0.25 µm FAMEWAX column. Particularly notable are the stability of the baseline, excellent peak symmetry, and baseline resolution of all compounds of interest. The FAMEWAX column shows excellent peak shape for all FAMEs, even at low concentrations, which is critical for accurate quantification.



Marine-sourced or algal biodiesel could contain a significant amount of polyunsaturated fatty acid (PUFA) methyl esters (\geq 4 double bonds). Biodiesel with a high concentration of PUFA methyl esters will show poor oxidation stability and can self-polymerize, which is an undesirable quality in fuels. Method EN 15779 describes the procedure for the analysis and quantification of the four most prevalent PUFA methyl esters present in marine biodiesel. A FAMEWAX column will separate PUFA methyl esters and FAME C23:0 (which is used as an internal standard) from other components in biodiesel. Visit www.restek.com/ezgc to model various chromatographic analyses using our FAMEWAX library.

FAMEWAX Columns (USP G16) (fused silica)

polar phase; Crossbond polyethylene glycol

- Application-specific columns for FAMEs, specially tested with a FAME mixture.
- Temperature range: 20 °C to 250 °C.

The elution order of polyunsaturated FAMEs on FAMEWAX columns is comparable to that on other Carbowax columns, but baseline resolution is achieved in significantly less time.

ID	df	Length	Temp. Limits	qty.	cat.#
0.25 mm	0.25 µm	30 m	20 to 240/250 °C	ea.	12497
0.32 mm	0.25 µm	30 m	20 to 240/250 °C	ea.	12498
0.53 mm	0.50 µm	30 m	20 to 250 °C	ea.	12499





Analyzing Methanol in Biodiesel

Methanol is commonly used to produce biodiesel by transesterification of triglycerides to methyl esters. The amount of residual methanol must be determined because engine performance can be negatively affected if the methanol concentration in the final product is too high. Methanol in biodiesel is quantified using a headspace method (e.g., EN 14110). We recommend an Rtx-1 column (30 m, 0.32 mm ID, 3 µm) for this analysis. The selectivity of the Rtx-1 column is ideal for resolving methanol from interfering peaks in biodiesel fuels.

Conclusion

Whether testing for glycerin, FAMEs, or methanol, Restek can supply the high-quality chromatography products required for biodiesel testing. We offer an array of metal and fused silica GC columns designed for high-performance biodiesel analysis, including our innovative MXT-Biodiesel TG column with an Integra-Gap integrated retention gap (Table II). Our columns, accessories, and analytical reference materials are designed to improve analytical quality, simplify lab work, and increase productivity. Rely on Restek for innovative solutions to your biodiesel testing needs.

Table II GC column sele	ction guide for biodiesel fuel methods.					
			ASTM D6584	EN 14103, EN15779	EN 14105 Free and Total	EN 14110
Fused Silica GC Columns	Description	Injection Type	Free and Total Glycerin	FAMEs and Linolenic Acid Methyl Ester	Glycerin and Mono, Di, and Triglycerides	Methanol
Rtx-Biodiesel TG (max temp. 380°C)	15 m, 0.32 mm ID, 0.1 μm with 2 m x 0.53 mm ID retention gap	cool on-column	10293	—	10293	_
Rtx-Biodiesel TG (max temp. 380°C)	15 m, 0.32 mm ID, 0.1 μm	PTV**	10294	—	10294	_
Rtx-Biodiesel TG (max temp. 380°C)	10 m, 0.32 mm ID, 0.1 μm with 2 m x 0.53 mm ID retention gap	cool on-column	10291	—	10291	_
Rtx-Biodiesel TG (max temp. 380°C)	10 m, 0.32 mm ID, 0.1 μm	PTV**	10292	_	10292	_
FAMEWAX	30 m, 0.25 mm ID, 0.25 μm	split/splitless	_	12497	_	_
Rtx-1	30 m, 0.32 mm ID, 3.0 μm	headspace	_	—	_	10184
Metal (MXT) GC Columns						
*MXT-Biodiesel TG (max temp. 430°C)	14 m, 0.53 mm ID, 0.16 μm with 2 m Integra Gap	cool on-column	70289	—	70289	-
MXT-Biodiesel TG (max temp. 430°C)	15 m, 0.32 mm ID, 0.1 μm with 2 m x 0.53 mm ID retention gap	cool on-column	70291	—	70291	—
MXT-Biodiesel TG (max temp. 430°C)	15 m, 0.32 mm ID, 0.1 μm	PTV**	70293	—	70293	_
MXT-Biodiesel TG (max temp. 430°C)	10 m, 0.32 mm ID, 0.1 μm with 2 m x 0.53 mm ID retention gap	cool on-column	70290	—	70290	_
MXT-Biodiesel TG (max temp. 430°C)	10 m, 0.32 mm ID, 0.1 μm	PTV**	70292	_	70292	_
*Recommended for total glycerin and	alysis. **PTV=programmed temperature vaporizer.					



Rtx-1 Columns (fused silica)

nonpolar phase; Crossbond dimethyl polysiloxane

- General-purpose columns for solvent impurities, PCB congeners (e.g., Aroclor mixes), simulated distillation, arson accelerants, gases, natural gas odorants, sulfur compounds, essential oils, hydrocarbons, semivolatiles, pesticides, oxygenates.
- Long lifetime and very low bleed at high operating temperatures.
- Equivalent to USP G1, G2, G38 phases.

ID	df	Length	Temp. Limits	Modification	qty.	cat.#
	3.00 µm	15 m	-60 to 280/300 °C		ea.	10181
0.00	3.00 µm	30 m	-60 to 280/300 °C		ea.	10184
0.32 mm	3.00 µm	60 m	-60 to 280/300 °C		ea.	10187
	3.00 µm	105 m	-60 to 260/280 °C		ea.	10190

*Maximum temperatures listed are for shorter length columns. Longer columns may have a different maximum temperature.



GC Accessories

Premium Non-Stick BTO Septa

- Usable to 400 °C inlet temperature.*
- New plasma coating eliminates sticking in the injection port.
- Precision molding ensures consistent, accurate fit.
- Septa have a CenterGuide design to minimize coring. (Not available on 9.5 mm, 10 mm, and Shimadzu Plug.)
- 5 mm and 11 mm septa are partially predrilled.
- Preconditioned and ready to use.
- Packaged in ultra-clean blister packs.**
- Each batch GC-FID tested.
- Bleed and temperature optimized; ideal for demanding GC and GC-MS applications.

Diameter	qty.	cat.#	Diameter	qty.	cat.#
5 mm, with CenterGuide, predrilled	50-pk.	27082	11 mm (7/16"), with CenterGuide, predrilled	100-pk.	27091
5 mm, with CenterGuide, predrilled	100-pk.	27083	11.5 mm, with CenterGuide	50-pk.	27092
9 mm, with CenterGuide	50-pk.	27084	11.5 mm, with CenterGuide	100-pk.	27093
9 mm, with CenterGuide	100-pk.	27085	12.7 mm (1/2"), with CenterGuide	50-pk.	27094
9.5 mm (3/8")	50-pk.	27086	12.7 mm (1/2"), with CenterGuide	100-pk.	27095
9.5 mm (3/8")	100-pk.	27087	17 mm, with CenterGuide	50-pk.	27096
10 mm	50-pk.	27088	17 mm, with CenterGuide	100-pk.	27097
10 mm	100-pk.	27089	Shimadzu Plug	50-pk.	27098
11 mm (7/16"), with CenterGuide, predrilled	50-pk.	27090	Shimadzu Plug	100-pk.	27099

Note: Due to differences in inlet design, the actual septum temperature for a given inlet set point can vary by manufacturer. Restek recommends using only BTO septa in older Thermo TRACE and Focus GCs. For Thermo TRACE 1300/1310 GCs, this recommendation does not apply; septa can be used to their maximum recommended temperature.

*For 17 mm inlets, the maximum temperature for BTO septa is 330 °C. For all injectors, minimum recommended operating temperature for BTO septa is 250 °C.

**12.7 mm and 17 mm septa packaged in precleaned glass jars.

Capillary Ferrules for 1/16-Inch Compression-Type Fittings

Available in Vespel, graphite, or Vespel/graphite material.

Graphite Ferrules

- Preconditioned to eliminate outgassing.
- High-purity, high-density graphite.
- Smoother surface and cleaner edges than conventional graphite ferrules.
- Contain no binders that can off-gas or adsorb analytes.
- Stable to 450 °C.

Vespel/Graphite Ferrules

- VG2, 60% Vespel/40% graphite blend offers the best combination of sealing and ease of workability.
- VG1, 85% Vespel/15% graphite blend offers equivalent composition to Agilent Vespel/ graphite ferrules.
- Seal with minimal torque, reusable, and preferred for vacuum and high-pressure uses.
- Stable to 400 °C.
- Recommended for mass spec transfer lines.

Ferrule ID	Fits Column ID	Fitting Size	Material	qty.	cat.#
0.5 mm	0.32 mm	1/16"	Graphite	10-pk.	20201
0.5 mm	0.32 mm	1/16"	VG2, 60% Vespel/40% Graphite	10-pk.	20212
0.8 mm	0.45/0.53 mm	1/16"	Graphite	10-pk.	20202
0.8 mm	0.45/0.53 mm	1/16"	VG2, 60% Vespel/40% Graphite	10-pk.	20213



27082

21060



Safer alternative to high-pressure gas cylinders!

Specifications

Purity: 99.9995% pure hydrogen Delivery Pressure: 5-100 psig ± 0.5 psig (69-689 kPa ± 7kPa) Outlet Port: 1/8" compression Electrical Requirements: 100-230 VAC/50-60 Hz Physical Dimensions: 17.12" h x 13.46" w x 17.95" d (43.48 x 34.19 x 45.6 cm) Shipping Weight: 59 lb (27 kg) dry



23070



Parker PEM Hydrogen Generators

- Proton exchange membrane (PEM) cell eliminates the need for liquid electrolytes.
- Reliably generate 99.9995% pure hydrogen—for better chromatography.
- Eliminates high-pressure cylinders-greater convenience and improved lab safety.
- Compact unit, requiring only one square foot of bench space.
- Quick and easy to service and maintain; unique display lighting changes color for easy status checks and water level indication.
- Comes with a set of universal power adapters for U.S., European, and Asian plug types.
- Automatic safety feature shuts the generator down if a hydrogen leak is detected.
- Warranty: one year from date of purchase on system and two years from date of purchase on cell life.

Description	Model #	Capacity	Certification/Compliance	qty.	cat.#
Hydrogen Generator	H2PEM-100	100 cc/min	CE, CSA, UL, cUL	ea.	23065
	H2PEM-165	165 cc/min	CE, CSA, UL, cUL	ea.	23066
	H2PEM-260	260 cc/min	CE, CSA, UL, cUL	ea.	23067
	H2PEM-510	510 cc/min	CE, CSA, UL, cUL	ea.	23068

Parker Replacement and Maintenance Components for Hydrogen Generators

Description	Includes	Vendor cat.#	qty.	cat.#
Replacement Desiccant Car- tridge for H2PEM Generators		MKH2PEM-D	ea.	23069
6-Month Maintenance Kit for H2PEM Generators	deionizer cartridge (1), water filter (1), environmental filters (3)	MKH- 2PEM-6M	kit	23070
24-Month Maintenance Kit for H2PEM Generators	deionizer cartridge (1), water filter (1), environmental filters (3), water level sensor (1), water pump (1), and desiccant cartridge (1)	MKH- 2PEM-24M	kit	23071

FID Replacement Jets

Available in standard or Siltek-treated, high-performance versions.

Capillary Adaptable FID Replacement Jet

for Agilent 5890/6850/6890 GCs

Engineered with a fluted tip to guide the capillary column into the jet.

Instrument	Lenath	Туре	qty.	cat.#
for Agilent 5890/6850/6890 GCs	61.5 mm	Standard, 0.011-Inch ID Tip	ea.	20670
for Agilent 5890/6850/6890 GCs	61.5 mm	Standard, 0.011-Inch ID Tip	3-pk.	20671
for Agilent 5890/6850/6890 GCs	61.5 mm	High-Performance Siltek Treated, 0.011-Inch ID Tip	ea.	20672
for Agilent 5890/6850/6890 GCs	61.5 mm	High-Performance Siltek Treated, 0.011-Inch ID Tip	3-pk.	20673

Capillary Dedicated FID Replacement Jet

for Agilent 5890/6850/6890/7890 GCs

5				
Instrument	Length	Туре	qty.	cat.#
for Agilent 5890/6850/6890/7890 GCs	43 mm	Standard, 0.011-Inch ID Tip	ea.	21621
for Agilent 5890/6850/6890/7890 GCs	43 mm	Standard, 0.011-Inch ID Tip	3-pk.	21682
for Agilent 5890/6850/6890/7890 GCs	43 mm	High-Temperature, 0.018-Inch ID Tip	ea.	23078
for Agilent 5890/6850/6890/7890 GCs	43 mm	High-Temperature, 0.018-Inch ID Tip	3-pk.	23079
for Agilent 5890/6850/6890/7890 GCs	43 mm	High-Performance Siltek Treated, 0.011-Inch ID Tip	ea.	21620
for Agilent 5890/6850/6890/7890 GCs	43 mm	High-Performance Siltek Treated, 0.011-Inch ID Tip	3-pk.	21683





Restek Electronic Leak Detector

New and improved! Prevent small leaks from causing big problems with a Restek leak detector.

- Detects a broad range of gases and indicates leak severity with both an LED display and audible tone.
- No more waiting for a full charge—can be operated during charging or used up to 12 hours between charges.
- Charging kit includes both universal AC power adaptor and USB charging cable so you can charge anywhere, anytime.
- Pinpoint very small gas leaks quickly and accurately before they cause damage and downtime.
- Compact, handheld unit is easy to operate and convenient to use anywhere you need to check for leaks.

Backed by a one-year warranty, the Restek leak detector is the industry standard for performance and affordability in handheld leak detectors.

Description	Certification/Compliance	Includes	qty.	cat.#
Restek Electronic Leak Detector	CE (EU, Korea, Japan, Australia), WEEE, CEC, China RoHS 2	carrying case, universal AC power adaptor [U.S., UK, Europe, Australia, Japan], 6-ft USB charging cable	ea.	28500

Avoid using liquid leak detectors on a GC! Liquids can be drawn into the system and/or into the leak detector. *Caution: The Restek electronic leak detector should only be used to detect trace amounts of hydrogen in a noncombustible environment. It is NOT designed for determining leaks in a combustible environment. A combustible gas detector should be used for determining combustible gas leaks under any condition. When using it to detect hydrogen, the Restek electronic leak detector may only be used for determining trace amounts in a GC environment.

Charging Accessories for Restek Electronic Leak Detector)

For current leak detector model only (cat.# 28500); not compatible with legacy model (cat.# 22655).

Description	Includes	qty.	cat.#
6-ft USB charging cable		ea.	28501
Charging Kit	6-ft USB charging cable and universal AC power adaptor [U.S., UK, Europe, Australia, Japan]	kit	28502

Small Probe Adaptor for Restek Electronic Leak Detector

Compatible with both current (cat.# 28500) and legacy (cat.# 22655) leak detector models.

Description	qty.	cat.#
Small Probe Adaptor for Leak Detector	ea.	22658

Soft-Sided Storage Case for Restek Leak Detector or ProFLOW 6000 Electronic Flowmeter

Optional soft-sided storage case is ideal for storing your leak detector or flowmeter in smaller spaces, such as your toolbox.

Compatible with both current (cat.# 28500) and legacy (cat.# 22655) leak detector models.

Description	qty.	cat.#
Soft-Sided Storage Case for Restek Leak Detector or ProFLOW 6000 Flowmeter	ea.	22657



28500

Leak Detector Specifications

Detectable Gases: Helium, nitrogen, argon, carbon dioxide, hydrogen* Battery: Rechargeable nickel-metal hydride (NiMH) inter-

nal battery pack (12 hours normal operation) Ambient Temperature: 50–98.6 °F (10–37 °C) Humidity Range: 0–97% Warranty: One year Certifications: CE (EU, Korea, Japan, Australia) Compliance: WEEE, CEC, China RoHS 2 Indoor Use Only









I EV



THE RESTEK ADVANTAGE

See What It Can Do for You and Your Lab



The Restek Advantage is an e-publication from our in-house chromatography experts. Each issue features a variety of valuable technical material, tailored to you:

technical deep divesquick-reference guides

applications

education

- troubleshootingproduct selection assistance
 - videos
 - and more!

Get quick access to Restek's years of chromatography knowledge—the current issue is live at www.restek.com/advantage



Questions? Contact us or your local Restek representative (www.restek.com/contact-us).

Restek patents and trademarks are the property of Restek Corporation. (See www.restek.com/Patents-Trademarks for full list.) Other trademarks in Restek literature or on its website are the property of their respective owners. Restek registered trademarks are registered in the U.S. and may also be registered in other countries. To unsubscribe from future Restek communications or to update your preferences, visit www.restek.com/subscribe To update your references, visit www.restek.com/subscribe To update your references, visit www.restek.com/subscribe To update your status with an authorized Restek distributor or instrument channel partner, please contact them directly.

© 2020 Restek Corporation. All rights reserved. Printed in the U.S.A.

www.restek.com



Lit. Cat.# PCSS1409B-UNV