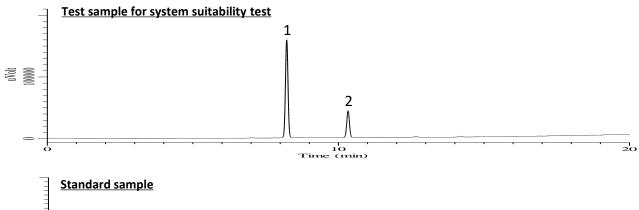
GT086
GL Sciences Inc.

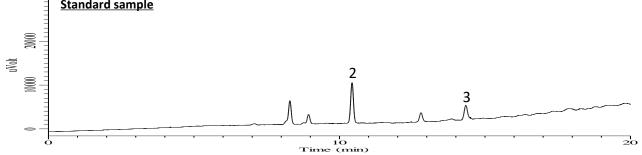
Purity Test and Fatty Acid Content Ratio Test of Polysorbate 80 - Supplement II to the Japanese Pharmacopoeia, 16th Edition

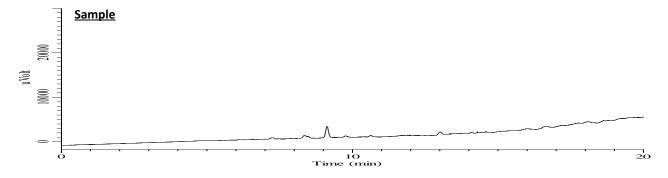
A harmonized test was agreed for Polysorbate 80 in the three pharmacopoeias of Japan, Europe and the United States. Based on this agreement, test methods were revised in Supplement 2 of the Japanese Pharmacopoeia (JP16), 16th Edition, and analysis using gas chromatography (GC) was added.

In accordance with Supplement 2 of the Japanese Pharmacopoeia, 16th Edition, a purity test and fatty acid content ratio test were conducted. Excellent results were obtained.

Purity (2) Ethylene oxide and 1,4-dioxane







Conditions

System : GC - FID - HS (Tekmar HT-3)

Column : InertCap 5

0.53 mm I.D. x 50 m df = 5 μ m

(Cat.No. 1010-18459)

Col. Temp. : 70 °C - 10 °C/min – 250 °C (5 min)

Carrier Gas: He 30 kPaInjection: Split 3.5:1

85 °C

Injection Vol. : Headspace Gas 1 mL

Detection : FID Range 10^0

250 °C

 $\begin{array}{ll} \textbf{Sample} & : \textbf{Standard} \\ \textbf{Sample heating temp.} : \textbf{80 °C} \\ \end{array}$

Sample heating time 30 min

Headspace Vial : 9.0 mL

Analyte

- 1. Acetaldehyde
- 2. Ethylene oxide
- 3. 1,4-Dioxane

Resolution (1, 2) : 12.77 [\ge 2.0]

* JP specified conditions in []

Test for fatty acid content ratio (system suitability)

| Methyl Myristate | (5 %) |
|---------------------------|--------|
| Methyl Palmitate | (10 %) |
| Methyl Stearate | (15 %) |
| Methyl Arachidate | (20 %) |
| Methyl Oleate | (20 %) |
| Methyl cis-11-Eicosenoate | (10 %) |
| Methyl Behenate | (10 %) |
| Methyl Lignocerate | (10 %) |

In the "Polysorbate 80" fatty acid content ratio test, it is necessary to prepare a mixed reagent of eight fatty acid methyl ester components. However, the concentration specified by the test method varies for each component; the preparation of this standard takes time and labor.

To simplify the preparation of the standard, the following is recommended; "Mixture of Fatty Acid Methyl Esters (Cat. No. 1021-58220)" diluted in nheptane according to the test method and measured using a gas chromatograph – the mixing ratio is shown on the left.

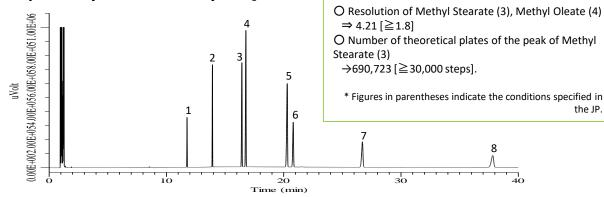
*One-point advice

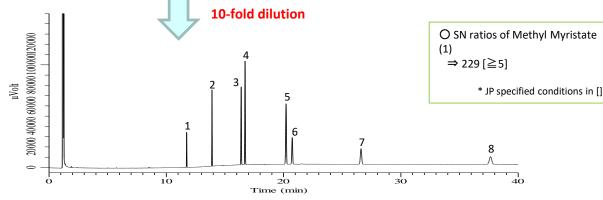
[If the weighing of the fatty acid methyl ester mixture is unsuccessful...]

The Fatty Acid Methyl Ester Mixture (Cat. No. 1021-58220) is supplied as a solid, it may be difficult to weigh in the solid state, If this occurs, warm it in a warm water bath and return it to a liquid state before use.

See page 4 of this Technical Note for details and prices, etc.

[Test sample for system suitability test]





Conditions

System : GC - FID

Column : InertCap Pure-WAX

 $0.32 \text{ mm I.D. } x 30 \text{ m df} = 0.5 \,\mu\text{m}$

Column Cat.No. : 1010-68244

Col. Temp. : 80 °C - 10 °C/min – 220 °C (40 min)

 Carrier Gas
 : He 110 kPa

 Injection
 : Split 1:20

 250 °C

 $\begin{array}{ll} \mbox{Injection Vol.} & : 1 \ \mu\mbox{L} \\ \mbox{Detection} & : \mbox{FID Range } 10^{\circ}0 \\ \end{array}$

250 °C

Sample : Standard

Analyte in Heptane

Analyte

- 1. Methyl Myristate
- 2. Methyl Palmitate
- 3. Methyl Stearate
- 4. Methyl Oleate
- 5. Methyl Arachidate
- 6. Methyl cis-11-Eicosenoate
- 7. Methyl Behenate
- 8. Methyl Lignocerate

^{*} A single-component sample of each component is also available. (undiluted)

Test for fatty acid content ratio (reference: mixed fatty acid methyl ester TS)

Methyl Myristate (5%) Methyl Palmitate (16%) Methyl Palmitoleate (8%) Methyl Stearate (6%) Methyl Oleate (58%) Methyl Linoleate (18%)

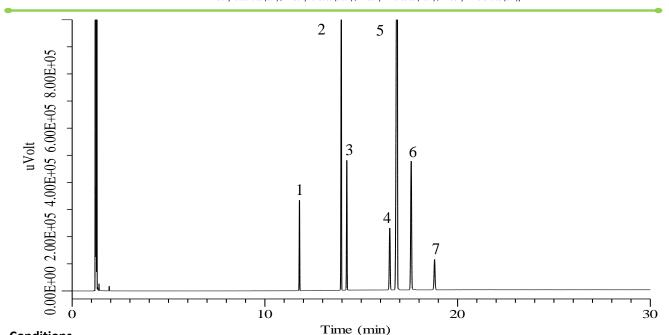
Methyl Linolenate (4%)

For the qualitative analysis of samples, a chromatogram of "mixed fatty acid methyl ester TS" should be used. This "mixed fatty acid methyl ester TS"

should be prepared at the time of analysis because the type of fatty acid methyl ester is specified and there is no prior indication of the mixing ratio.

In this application, a sample with the mixing ratio shown on the left was diluted with nheptane and measured using a gas chromatograph in accordance with the general test method for "Mixed fatty acid methyl ester TS."

*The mixing ratios listed on the left are with reference to the "Composition of fatty acids" of the European Pharmacopoeia (EP) and the "Acceptance Criteria" of the U.S. Pharmacopoeia (USP). In addition, the total mixing ratio was 115%, but in practice, the total mixing ratio was converted to 100% and the samples prepared as follows [Methyl Myristate (4%), Methyl Palmitate (14%), Methyl Palmitoleate (7%), Methyl Stearate (5%), Methyl Oleate (50%), Methyl Linoleate (16%), Methyl Linolenate (3%)]



Conditions

System Column : GC-4000-FID

: InertCap Pure-WAX

 $0.32 \text{ mm I.D. x } 30 \text{ m df} = 0.5 \mu\text{m}$

(Cat.No. 1010-68244)

Col. Temp. : 80 °C - 10 °C/min - 220°C (40 min)

Carrier Gas : He 110 kPa Injection : Split 1:20 250°C Injection Vol. : 1 µL

Detection : FID Range 10^0 250 °C Sample : Standard

Analyte in Heptane

Analyte

1. Methyl Myristate

- 2. Methyl Palmitate
- 3. Methyl Palmitoleate
- 4. Methyl Stearate
- 5. Methyl Oleate
- 6. Methyl Linoleate
- 7. Methyl Linolenate

*One-point advice

[If no desired reagent is found...]

Please consult GL Sciences

In addition to the procurement and arrangement of reagents, custom-made reagents are available

on customer request.

GL Sciences disclaims any and all responsibility for any injury or damage which may be caused by this data directly or indirectly. We reserve the right to amend this information or data at any time and without any prior announcement.

GL Sciences, Inc. Japan

22-1 Nishishinjuku 6-Chome Shinjuku-ku, Tokyo, 163-1130, Japan Phone: +81-3-5323-6620

+81-3-5323-6621 Email: world@gls.co.jp Web: www.glsciences.com

Fax:

GL Sciences B.V.

De Sleutel 9 5652 AS Eindhoven The Netherlands

Phone: +31 (0)40 254 95 31 Email: info@glsciences.eu Web: www.glsciences.eu

GL Sciences, Inc. USA

4733 Torrance Blvd. Suite 255 Torrance, CA 90503 Phone: 310-265-4424

Fax: 310-265-4425

Email: info@glsciencesinc.com Web: www.glsciencesinc.com

GL Sciences (ShangHai) Ltd.

Tower B, Room 2003. Far East International Plaza, NO,317 Xianxia Road,

Shanghai, China P.C. 200032

Changning District.

Phone: +86 (0)21-6278-2272 Email: contact@glsciences.com.cn Web: www.glsciences.com.cn



International Distributors