

Analysis of CO₂ with the Jetanizer™

Application Note

CO₂ Detection with GC/Jetanizer[™]/FID and Comparison with an Commercial Methanizer

Author

Tommy Saunders and Charlie Spanjers Activated Research Company 7561 Corporate Way Eden Prairie, MN 55344 tommy.saunders@activatedresearch.com

Abstract

The analysis of carbon monoxide (CO) and carbon dioxide (CO₂) with GC/FID is not possible without first converting these to methane. In this application note, we show the analysis of CO₂ over a linear range of six orders of magnitude with the JetanizerTM. The limits of detection and peak widths are compared with an commercial methanizer. The JetanizerTM performance matched that of the commercial methanizer for each experiment performed.

Introduction

The flame ionization detector (FID) detects CHO⁺ ions from the combustion of organic molecules in a hydrogen flame. Carbon monoxide and carbon dioxide are not detectable in the FID because they contain no carbon-hydrogen bonds. To overcome this limitation, methanizers have traditionally been used to catalytically convert these compounds to methane, which is easily detected in the FID. Methanizers have been used across many applications including transformer oil gas analysis, air monitoring, waste analysis, environmental analysis, and much more. These methanizers are typically 1/4 inch stainless steel cartridges packed with powdered nickel catalyst. The cartridge is fitted with a heater and additional fittings to enable placement between the GC column outlet and the FID inlet. One of the biggest challenges of

using methanizers is the difficulty of replacement when the catalyst becomes inactive. Replacing a typical methanizer involves cooling down the reactor, disconnecting all fittings, disassembling the methanizer, packing the catalyst, and repeating this process in reverse. This process can put a GC out of operation for an entire day or more, putting extra strain on a lab's throughput. To help with this problem, ARC developed the Jetanizer[™], which is an FID jet that performs in situ methanation (i.e., inside of the jet itself). The Jetanizer[™] is 3D-printed with stainless steel to maximize the methanation reaction rate and to create geometries that minimize band broadening. A schematic of the Jetanizer[™] and the reaction that it performs is shown in Figure 1. Hydrogen is supplied by the FID (similar to a normal FID jet), and this mixes with the analytes as they enter the JetanizerTM. CO and CO_2 are subsequently converted to methane, which then passes directly to the FID where it is detected. Within this application note, we show data for the analysis of carbon dioxide with the Jetanizer[™], and compare this to an commercial methanizer.

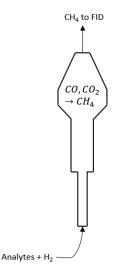


Figure 1: Schematic of the Jetanizer[™].



Experimental

An Agilent 7890A GC equipped with a split/splitless inlet (Agilent G3454-64000), a capillary-optimized FID with JetanizerTM (p/n <u>JT-CAP-P10</u>), and a VICI 6-port injection valve was used for the analysis. Helium (99.999%, Praxair) was used for carrier, FID makeup, and dilution of the sample. Air (zero grade, Praxair) and H₂ (99.999%, Praxair) were supplied to the FID.

Varying amounts of CO₂ on-column were obtained by by modifying the split ratio in the inlet and by mixing pure CO₂ or air (with ~500 ppm CO₂) with helium upstream of the VICI 6-port injection valve. For accurate quantification, the actual split ratio was measured for each run with a bubble flow meter. The amount of CO₂ on column was then calculated for each run. The JetanizerTM was compared with an commercial methanizer across six orders of magnitude in CO₂ concentration.

GC conditions

Front inlet Inlet temperature	Split/splitless 250 °C
Inlet linter	Agilent 5190-2295
Carrier gas	He; 2.5 sccm constant flow
Septum purge flow	3 sccm
Oven	100 °C (hold 2 min)
Column	Capillary restrictor (5 m × 0.15 mm)
Injection volume	1 mL

FID conditions

Temperature	450 °C
H ₂	35 sccm
Air	350 sccm
Makeup	20 sccm (He)

Results

JetanizerTM performance was evaluated and compared to a commercial methanizer for varying concentrations of CO_2 using the experimental method shown above. Each data point was replicated at least three times for both the JetanizerTM and the methanizer. These replications were averaged for each data point and are reported as such in the linearity plot (Figure 2).

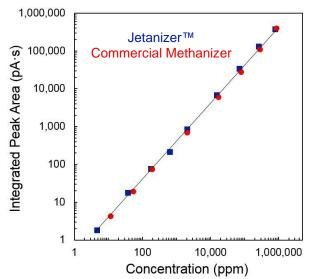


Figure 2. Concentration of CO_2 versus integrated peak area for the JetanizerTM (blue square) and commercial methanizer (red circle), demonstrating a linear relationship over six orders of magnitude.

The limits of detection (LOD) and limits of quantification (LOQ) are similar when comparing the methanizer and the JetanizerTM. The results are summarized in Table 1.

Table 1: Limits of detection (LOD) and limits of quantification (LOQ) for CO_2 analysis with the JetanizerTM and commercial methanizer.

	LOD (pg C)	LOQ (pg C)
Jetanizer™	10	30
Methanizer	10	30

Peak widths at half maximum for varying CO_2 masses on-column for the JetanizerTM and the methanizer are presented in Table 2. Figure 3 shows the resolution of peaks from 1 ppm CO_2 to 100% CO_2 .

Table 2: Peak full widths at half maximum (FWHM) for three concentrations of CO2 with the JetanizerTM and commercial methanizer.

	CO ₂ on	FWHM
	Column (ng)	(min)
Commercial Methanizer	8.8	0.054
	340	0.014
	140,000	0.046
Jetanizer™	6.3	0.057
	340	0.014
	130,000	0.045

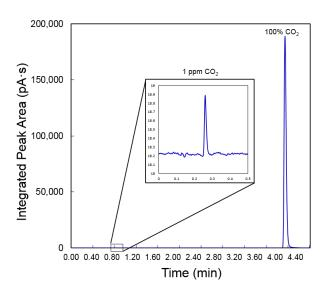


Figure 3. Chromatogram showing JetanizerTM data for 1 ppm CO₂ and 100% CO₂ injections.

Discussion

There are many applications where methanizers provide a great advantage, but their difficulty of installation and replacement has been a major pain point for scientists. The JetanizerTM has been developed to be an easy-to-use replacement for methanizers, with substantially fewer components and fittings than a traditional methanizer.

The performance of the JetanizerTM was found to be equivalent to a commercial methanizer. The JetanizerTM can convert CO_2 to methane from ppm to 100% range. This performance was proven over a wide linear range with good peak resolution and signal to noise ratio.

The primary advantage the Jetanizer[™] provides over traditional methanizers is its ease of installation. The process is as simple as replacing an FID jet, taking approximately 5 minutes. Traditional methanizers, on the other hand, can take up to a day to replace, and the process is very involved - including making new fittings, using insulation, and re-packing the catalyst.

Conclusions

The JetanizerTM is a useful tool for the analysis of CO and CO₂ over six orders of magnitude in linear range because of its ease of installation, robustness, and safety. The JetanizerTM has been shown to perform as well as traditional methanizers, making it a clear

choice for those experiencing difficulties with using their methanizers. Further work will continue to explore the range of molecules that can be tolerated by the JetanizerTM and what methods can benefit from its use.

Contact Us

For more information or to purchase a JetanizerTM, please contact us at 612-787-2721 or <u>contact@activatedresearch.com</u>.

Please visit our <u>website</u> for details and <u>additional</u> <u>technical literature</u>.

Activated Research Company shall not be liable for errors contained herein, or for incidental or consequential damages in connection with the furnishing, performance, or use of this material.

Information, descriptions, and specifications in this publication are subject to change without notice.

© 2018 Activated Research Company, LLC Printed in the USA January 11, 2018 JT-APP-1811

