

Application Data Sheet

No

GC Gas Chromatograph

Measurement of Residual Solvents in Pharmaceuticals by Headspace GC - USP <467> Residual Solvents - Procedure A -

Residual solvents in pharmaceuticals are defined as volatile organic compounds used in or generated from the manufacture of drug substances, pharmaceutical additives, or drug products. They are strictly controlled according to risk classifications from Class 1 to Class 3, which are based on the risk to human health.

Headspace GC methods specified in the USP (U.S. Pharmacopeia), General Chapters <467> Residual Solvents, are commonly used for analysis of residual solvents. These USP methods were created based on the analytical methods specified in the EP (European Pharmacopoeia), in accordance with policies specified by the ICH (International Conference on Harmonisation of Technical Requirements for Registration of Pharmaceuticals for Human Use). This Application Data Sheet presents data obtained using the Shimadzu HS-20 Headspace Sampler and Shimadzu GC-2010 Plus Gas Chromatograph, from Class 1 and Class 2 standard solutions, in accordance with Water-Soluble Articles, Procedure A, in USP <467> Residual Solvents.

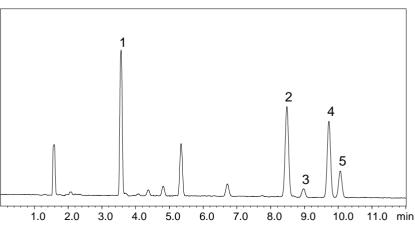
..... Analysis Conditions

Results				!
FID Temp.: Makeup Gas:	260 °C 30 mL/min (helium)			
Carrier Gas Linear Velocity:	35 cm/sec (helium)			
Column Temp.:	40 °C (20 min) – 10 °C/min – 240 °C (20 min)	Air:	400 mL/min	
Column:	Rxi-624SilMS 032 mm × 30 m, d.f. = 1.8 um	Split Ratio: Hydrogen:	1:5 40 mL/min	
GC-2010 Plus				
Vial Capacity:	20 mL			
Sample Line Temp.:	110 °C	Transfer Line Temp.:	120 °C	
Injection Time:	1 min	Needle Flush Time:	20 min	
Pressurizing Time:	1 min	Load Time:	0.5 min	
Equilibrating Time:	60 min	Sample Pressurization:	75 kPa	
Oven Temp.:	80 °C	Shaking Level:	Off	
HS-20				
Analysis Conditions				į

1. Class 1

Figure 1 shows the Class 1 standard solution chromatogram. Procedure A requires that the S/N ratio obtained for 1,1,1-Trichloroethane in this chromatogram be 5 or higher. As shown, the S/N ratio was 200. Even for carbon tetrachloride, which had the lowest sensitivity level, the S/N was 10.

....





- 330 1 1,1-Dichloroethene
- 2 1,1,1-Trichloroethane 200
- 3 Carbontetrachloride 10 170
- 4 Benzene
- 5 1,2-Dichloroethane 50

Fig. 1: Water-Soluble Articles, Procedure A, Class 1 Standard Solution Chromatogram

2. Class 2

Due to the large number of components in the Class 2 standard solution, it was separated into two mixtures: A and B. Respective measurement results are shown in Figures 2 and 3.

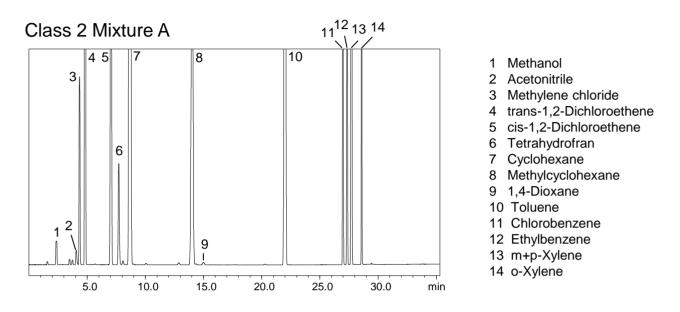


Fig. 2: Water-Soluble Articles, Procedure A, Class 2 Mixture A Standard Solution Chromatogram

Class 2 Mixture B

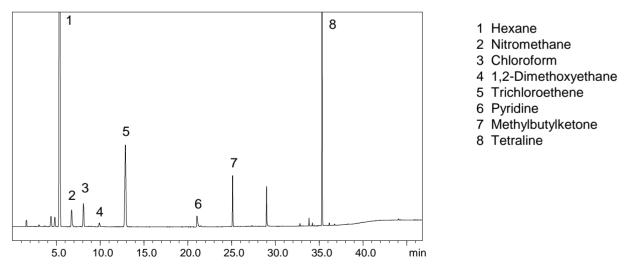
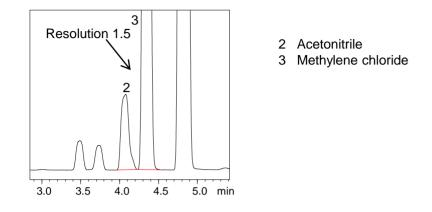
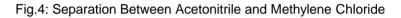


Fig. 3: Water-Soluble Articles, Procedure A, Class 2 Mixture B Standard Solution Chromatogram

Procedure A requires that the resolution for acetonitrile and methylene chloride in the Class 2 standard solution Mixture A chromatogram be 1.0 or greater. Figure 4 shows that, using the Restek Rxi-624SilMS low-bleed column, the specified peaks are completely separated, with a resolution of 1.5.





The area repeatability (RSD %) was evaluated by measuring the sample 20 consecutive times. The resulting RSD % value was between 1 % and 3 %, which indicates a higher repeatability than obtained using previous headspace samplers (see Table 1).

The HS-20 headspace sampler achieves this unprecedented high repeatability by maintaining a uniform temperature distribution within the air tank oven and by using an advanced pressure control (APC) system for precise pressure control.

RSD % n=20				
Class 2A				
2 Acetonitrile	1.1			
3 Methylene chloride	1.7			
4 trans-1,2-Dichloroethene	2.3			
5 cis-1,2-Dichloroethene	1.9			
6 Tetrahydrofuran	0.6			
10 Toluene	2.5			
11 Chlorobenzene	2.5			
Class 2B				
4 1,2-Dimethoxyethane	3.1			
6 Pyridine	2.6			
11 ChlorobenzeneClass 2B4 1,2-Dimethoxyethane	2.5 3.1			

Table 1: Peak Area Repeatability of Class 2A & 2B



Shimadzu Corporation

www.shimadzu.com/an/

First Edition: January, 2013

For Research Use Only. Not for use in diagnostic procedures.

The content of this publication shall not be reproduced, altered or sold for any commercial purpose without the written approval of Shimadzu. The information contained herein is provided to you "as is" without warranty of any kind including without limitation warranties as to its accuracy or completeness. Shimadzu does not assume any responsibility or liability for any damage, whether direct or indirect, relating to the use of this publication. This publication is based upon the information available to Shimadzu on or before the date of publication, and subject to change without notice.